ROUND MANHOLE COVER SERIES PROGRESS

C250 and D400



Product description

- · Round manholer cover series PROGRESS
- · Water based black painting

Installation location

- Class C250 For gully tops, installed in the area of kerbside channels of roads which when measured from the kerb edge, extends a maximum of 0,5 m into the carriageway and a maximum of 0,2 m into the pedestrian area
- · Class D400 Carriageways of roads (including pedestrian streets), hard shoulders and parking areas for all types of road
- · Heavy/normal traffic zone and periodic visits

Standards

Designed according to EN 124-1/2

Certifications

· Certificate Certif "D400" DDA - 003/2024

Features

- Ductile cast iron cover and frame (EN-GJS-500-7) with water based black painting
- · Cover with non-slip raised pattern according to EN 124-1 designed to allow quick and easy installation
- Simple hinged manhole with a simple opening at 110° and a safety 90° blocking device
- · Removing the cover and setting it vertically on the frame
- · Automatic closure-locking system by way of a ductile iron elastic bar, incorporated in the cover
- · Frame prepared to install the anti-theft system
- · Hinge system with self-cleaning system
- The cover have a local to install an additional security lock. This lock may be conventional or inviolable and can be installed at any moment
- · Elastic seating which assures the cover perfectly fits the frame and also gives stability and silent operating even in high traffic intensity
- · Stability conferred by the 6 guides in the cover for centrally positioned and stability in the frame, while minimizing the movement of the cover relative to the frame, ensures the horizontal and vertical stability of the set
- · Personalization of the cover with inscriptions and logo in high relief with minimal quantities.









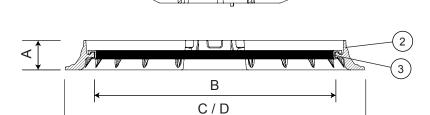
ROUND MANHOLE COVER SERIES PROGRESS

C250 and D400





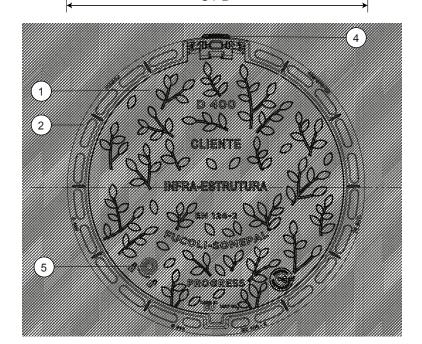
Model with 75 mm height frame

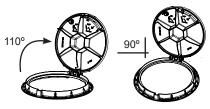


Ε



Model with 100 mm height frame





Maximum opening at 110° Safety 90° blocking

System to open the cover



System to unlock and open the cover



Anti-theft system [A-R]



Stability conferred by the 6 guides of the cover



(6) Closing and blocking system



Self-cleaning detail of hinge system



Product features

5 Inviolable additional security lock [F-S-I]



continued on next page

ROUND MANHOLE COVER SERIES PROGRESS

C250 and D400



continued from previous page

Component list

pos.	components	material	standard
1	Cover	Ductile iron EN-GJS-500-7	EN 1563
2	Frame	Ductile iron EN-GJS-500-7	EN 1563
3	Elastic seating anti-noise	EVA copolymer	-
4	Anti-theft system [A-R]	Ductile iron EN-GJS-500-7	EN 1563
5	Conventional security lock	Steel Zinc plated 8.8	-
6	Elastic arm	Ductile iron EN-GJS-500-7	EN 1563
7	Guide of the cover	Ductile iron EN-GJS-500-7	EN 1563

Reference and dimensions

Subtitle: Lock - Conical closing system [F-S] - Conventional security lock [F-S-I] - Inviolable security lock [A-R] - Anti-theft system

						Frame				Cover	Weight	
DN - Class - Model	code	Lock	[F-S]	[F-S-I]	[A-R]	height mm	clear opening mm	ø external mm C	ø ext. with stone-bolt mm	ø external mm E	Cover kg	Total kg
	0.40.44.4.50.77.77.00.5										1	approx.
600 - D400 75 Altura	24B1CI4AAFBZZZZZ00EE	•				75	600	765	765	650	33	50
600 - D400 75 Altura	24B1CI4AAFBZZZZZ00GE	•	•			75	600	765	765	650	33	50
600 - D400 75 Altura	24B1CI4AAFBZZZZZ00HE	•		•		75	600	765	765	650	33	50
600 - D400 75 Altura	24B1CI4AAFBZZZZZ00IE	•			•	75	600	765	765	650	33	50
600 - D400 75 Altura	24B1CI4AAFBZZZZZ00JE	•	•		•	75	600	765	765	650	33	50
600 - D400 75 Altura	24B1CI4AAFBZZZZZ00KE	•		•	•	75	600	765	765	650	33	50
600 - D400 100 Altura	24B1CI4AAIBZZZZZ00EE	•				100	600	850	850	650	33	55
600 - D400 100 Altura	24B1CI4AAIBZZZZZ00GE	•	•			100	600	850	850	650	33	55
600 - D400 100 Altura	24B1CI4AAIBZZZZZ00HE	•		•		100	600	850	850	650	33	55
600 - D400 100 Altura	24B1CI4AAIBZZZZZ00IE	•			•	100	600	850	850	650	33	55
600 - D400 100 Altura	24B1CI4AAIBZZZZZ00JE	•	•		•	100	600	850	850	650	33	55
600 - D400 100 Altura	24B1CI4AAIBZZZZZ00KE	•		•	•	100	600	850	850	650	33	55
600 - C250 75 Altura	24B1Cl3AAFBZZZZZ00EE	•				75	600	765	765	605	33	-
600 - C250 75 Altura	24B1Cl3AAFBZZZZZ00GE	•	•			75	600	765	765	605	33	-
600 - C250 75 Altura	24B1Cl3AAFBZZZZZ00HE	•		•		75	600	765	765	605	33	-
600 - C250 75 Altura	24B1Cl3AAFBZZZZZ00IE	•			•	75	600	765	765	605	33	-
600 - C250 75 Altura	24B1Cl3AAFBZZZZZ00JE	•	•		•	75	600	765	765	605	33	-
600 - C250 75 Altura	24B1Cl3AAFBZZZZZ00KE	•		•	•	75	600	765	765	605	33	-

